#### The University of California at Berkeley



## INTERNATIONAL STUDENT ENROLLMENT

Fall 2006

#### Prepared by:

Services for International Students and Scholars (SISS) 2299 Piedmont Avenue Berkeley, CA 94720-2321

510.642.2818 <u>www.ias.berkeley.edu/siss</u> siss@berkeley.edu

42 1 1565 276 557 53 190 7	6 204 31 9	Male	DUATE EXCHANGE Female  IMARY  0  30  42	9 529 184	22 695 248	11 341 125	33 1036 373
1565 276 557 53	204	19 58	30	529	695	341	1036
1565 276 557 53	204	19 58	30	529	695	341	1036
1565 276 557 53	204	19 58	30	529	695	341	1036
1565 276 557 53	204	19 58	30	529	695	341	1036
<b>557</b> 53	31	58					
	-		42	184	248	125	373
190 7	9	11					
		1.1	7	34	109	47	156
<b>76</b> 3	3	0	0	6	48	22	70
<b>176</b> 24	19	1	1	45	84	47	131
<b>82</b> 8	7	19	11	45	24	13	37
2688 372	279	110	91	852	1230	606	183
	<b>82</b> 8	82 8 7	<b>82</b> 8 7 19	<b>82</b> 8 7 19 11	<b>82</b> 8 7 19 11 45	<b>82</b> 8 7 19 11 45 24	<b>82</b> 8 7 19 11 45 24 13

Page 1

	TOTAL ENR	OLLMENT	UNDERGRA	DUATE DEGREE	UNDERGRA	DUATE EXCHANGE	TOTAL	GRAD	DUATE	TOTAL
REGIONS	FALL 2005	FALL 2006	Male	Female	Male	Female	UNDERGRADS	Male	Female	GRADS
AFRICA	34	42	1	6	2	0	9	22	11	33
CENTRAL AFRICA	3	1	0	0	0	0	0	1	0	1
1 Cameroon	2	0	0	0	0	0	0	0	0	0
2 Rwanda	1	1	0	0	0	0	0	1	0	1
EASTERN AFRICA	8	8	0	1	0	0	1	5	2	7
3 Ethiopia	1	0	0	0	0	0	0	0	0	0
4 Kenya	4	3	0	1	0	0	1	1	1	2
5 Uganda	3	5	0	0	0	0	0	4	1	5
NORTH AFRICA	9	13	0	1	2	0	3	6	4	10
6 Egypt	6	10	0	1	2	0	3	5	2	7
7 Libya	0	1	0	0	0	0	0	0	1	1
8 Morocco	3	2	0	0	0	0	0	1	1	2
SOUTHERN AFRICA	7	9	0	1	0	0	1	5	3	8
9 Madagascar	1	2	0	0	0	0	0	2	0	2
10 South Africa	3	4	0	0	0	0	0	2	2	4
11 Zimbabwe	3	3	0	1	0	0	1	1	1	2
WESTERN AFRICA	7	11	1	3	0	0	4	5	2	7
12 Cote D Ivoire	2	2	0	1	0	0	1	1	0	1
13 Ghana	1	1	0	0	0	0	0	0	1	1
14 Nigeria	3	5	1	1	0	0	2	2	1	3
15 Senegal	1	3	0	1	0	0	1	2	0	2

	TOTAL ENR	OLLMENT	UNDERGRA	DUATE DEGREE	UNDERGRAD	DUATE EXCHANGE	TOTAL	GRA	DUATE	TOTAL
REGIONS	FALL 2005	FALL 2006	Male	Female	Male	Female	UNDERGRADS	Male	Female	GRADS
ASIA	1546	1565	276	204	19	30	529	695	341	1036
EAST ASIA	1041	1064	175	134	14	22	345	466	253	719
16 China	389	379	27	11	6	5	49	182	148	330
17 Hong Kong	83	72	29	27	3	4	63	5	4	9
18 Japan	142	135	21	31	2	5	59	57	19	76
19 Korea, South	311	354	88	52	2	8	150	153	51	204
20 Macau	6	5	3	1	0	0	4	0	1	1
21 Mongolia	2	3	0	1	0	0	1	1	1	2
22 Taiwan	108	116	7	11	1	0	19	68	29	97
SOUTH AND CENTRAL ASIA	247	257	28	12	0	1	41	162	54	216
23 Bangladesh	2	3	1	0	0	0	1	0	2	2
24 India	224	234	23	10	0	1	34	154	46	200
25 Kazakhstan	2	3	0	0	0	0	0	1	2	3
26 Nepal	3	4	0	0	0	0	0	3	1	4
27 Pakistan	11	8	4	0	0	0	4	2	2	4
28 Sri Lanka	4	4	0	2	0	0	2	1	1	2
29 Uzbekistan	1	1	0	0	0	0	0	1	0	1
SOUTHEAST ASIA	258	244	73	58	5	7	143	67	34	101
30 Burma (Myanmar)	4	4	2	2	0	0	4	0	0	0
31 Cambodia	2	1	1	0	0	0	1	0	0	0
32 Indonesia	80	67	24	28	0	1	53	9	5	14
33 Malaysia	22	22	6	8	1	1	16	4	2	6
34 Philippines	9	12	4	2	0	0	6	6	0	6
35 Singapore	83	73	23	12	2	3	40	23	10	33
36 Thailand	43	44	5	2	2	2	11	17	16	33
37 Vietnam	15	21	8	4	0	0	12	8	1	9

	TOTAL 5115	01.1.14515				DILLATE EVOLUNIOE	70741			
250010	TOTAL ENR			DUATE DEGREE		DUATE EXCHANGE	TOTAL		DUATE	TOTAL
REGIONS	FALL 2005	FALL 2006	Male	Female	Male	Female	UNDERGRADS	Male	Female	GRADS
EUROPE	581	557	53	31	58	42	184	248	125	373
EASTERN EUROPE	159	138	17	8	2	0	27	66	45	111
38 Armenia	1	2	0	0	0	0	0	1	1	2
39 Belarus	4	2	0	0	0	0	0	1	1	2
40 Bosnia and Herzegovina	0	1	0	0	0	0	0	0	1	1
41 Bulgaria	13	13	1	0	0	0	1	5	7	12
42 Croatia	3	4	2	1	0	0	3	1	0	1
43 Czech Republic	2	0	0	0	0	0	0	0	0	0
44 Hungary	9	5	0	2	0	0	2	3	0	3
45 Latvia	2	2	0	0	0	0	0	0	2	2
46 Lithuania	1	2	1	0	0	0	1	1	0	1
47 Macedonia, The Republic of	0	1	0	1	0	0	1	0	0	0
48 Poland	6	6	0	3	0	0	3	2	1	3
49 Romania	14	12	0	0	0	0	0	8	4	12
50 Russia	26	20	3	0	0	0	3	13	4	17
51 Slovakia	1	1	0	0	0	0	0	1	0	1
52 Slovenia	4	2	1	0	0	0	1	1	0	1
53 Turkey	48	42	3	0	2	0	5	19	18	37
54 Ukraine	7	6	0	0	0	0	0	5	1	6
55 Yugoslavia	18	17	6	1	0	0	7	5	5	10
(Serbia and Montenegro)										
WESTERN EUROPE	422	419	36	23	56	42	157	182	80	262
56 Albania	1	0	0	0	0	0	0	0	0	0
57 Andorra	1	1	0	0	0	0	0	1	0	1
58 Austria	2	4	0	0	1	0	1	3	0	3
59 Belgium	9	7	1	0	0	0	1	3	3	6
60 Denmark	9	8	0	0	2	1	3	3	2	5
61 Finland	2	2	0	1	1	0	2	0	0	0
62 France	70	78	2	7	5	3	17	40	21	61
63 Germany	58	56	5	3	9	5	22	24	10	34
64 Greece	25	21	0	0	0	0	0	15	6	21
65 Iceland	4	3	1	0	0	0	1	2	0	2
66 Ireland	13	10	1	0	1	1	3	7	0	7
67 Italy	53	59	1	0	8	9	18	28	13	41
68 Luxembourg	1	1	1	0	0	0	1	0	0	0
69 Man, Isle of	1	0	0	0	0	0	0	0	0	0
70 Netherlands	11	13	1	1	2	0	4	8	1	9
71 Norway	2	5	3	0	1	0	4	1	0	1
72 Portugal	14	15	3	2	0	0	5	8	2	10
73 Spain	27	26	0	0	1	4	5	11	10	21
74 Sweden	23	20	0	4	8	4	16	2	2	4
75 Switzerland	10	9	2	0	0	0	2	7	0	7
76 United Kingdom	86	81	15	5	17	15	52	19	10	29

Page 4

	TOTAL ENR	OLLMENT	UNDERGRA	DUATE DEGREE	UNDERGRA	DUATE EXCHANGE	TOTAL	GRAI	DUATE	TOTAL
REGIONS	FALL 2005	FALL 2006	Male	Female	Male	Female	UNDERGRADS	Male	Female	GRADS
LATIN AMERICA	178	190	7	9	11	7	34	109	47	156
CARIBBEAN	0	3	0	0	0	0	0	0	3	3
77 Bermuda	0	0	0	0	0	0	0	0	0	0
78 Jamaica	0	1	0	0	0	0	0	0	1	1
79 Trinidad & Tobago	0	2	0	0	0	0	0	0	2	2
CENTRAL AMERICA AND MEXICO	57	68	3	3	4	4	14	35	19	54
80 Costa Rica	3	4	0	0	0	0	0	3	1	4
81 Guatemala	1	2	0	1	0	0	1	1	0	1
82 Honduras	1	0	0	0	0	0	0	0	0	0
83 Mexico	50	61	3	1	4	4	12	31	18	49
84 Panama	2	1	0	1	0	0	1	0	0	0
SOUTH AMERICA	121	119	4	6	7	3	20	74	25	99
85 Argentina	18	19	0	2	0	0	2	13	4	17
86 Boliva	2	2	0	0	0	0	0	2	0	2
87 Brazil	34	29	1	1	2	3	7	16	6	22
88 Chile	27	30	0	0	5	0	5	20	5	25
89 Colombia	17	17	0	1	0	0	1	11	5	16
90 Ecuador	3	2	1	0	0	0	1	1	0	1
91 Paraguay	0	1	0	1	0	0	1	0	0	0
92 Peru	9	11	2	0	0	0	2	7	2	9
93 Uruguay	3	2	0	0	0	0	0	1	1	2
94 Venezuela	8	6	0	1	0	0	1	3	2	5

Page 5

nternational Student Enrollment	. (a) acag. apino / noa)									
	TOTAL ENR	OLLMENT	UNDERGRA	DUATE DEGREE	UNDERGRA	DUATE EXCHANGE	TOTAL	GRAD	DUATE	TOTAL
REGIONS	FALL 2005	FALL 2006	Male	Female	Male	Female	UNDERGRADS	Male	Female	GRADS
MIDDLE EAST	81	76	3	3	0	0	6	48	22	70
95 Cyprus	6	4	1	0	0	0	1	2	1	3
96 Georgia	2	1	0	0	0	0	0	1	0	1
97 Iran	24	18	1	0	0	0	1	16	1	17
98 Iraq	0	1	0	0	0	0	0	1	0	1
99 Israel	36	36	1	1	0	0	2	20	14	34
100 Jordan	0	1	0	0	0	0	0	0	1	1
101 Kuwait	3	3	0	1	0	0	1	1	1	2
102 Lebanon	7	8	0	0	0	0	0	5	3	8
103 Saudi Arabia	1	2	0	0	0	0	0	1	1	2
104 Syria	0	1	0	0	0	0	0	1	0	1
105 United Arab Emirates	2	1	0	1	0	0	1	0	0	0
NORTH AMERICA	178	176	24	19	1	1	45	84	47	131
106 Canada	178	176	24	19	1	1	45	84	47	131
OCEANIA	80	82	8	7	19	11	45	24	13	37
107 Australia	58	62	5	5	16	7	33	20	9	29
108 Fiji	0	1	1	0	0	0	1	0	0	0
109 New Zealand	22	19	2	2	3	4	11	4	4	8
TOTALS	2678	2688	372	279	110	91	852	1230	606	1836
Percent Increase		0.3741%	-	-		-				

Fall 2006 International Student Enrollment (by College	e)												
		UN	DERGRADUA	TES					GRADUATES				
	Degi	ree	Exch	nange	Total	Mas	ters	Doct	orate	Excha	inge	Total	
	Male	Female	Male	Female	Undergrads	Male	Female	Male	Female	Male	Female	Grads	Total
BOALT SCHOOL OF LAW													
Jurisprudence and Social Policy	0		0		-	0	0	3		0	0	0	5
LLM	0	-	0	-		31	32	0	0	0	0	00	63
JD, JSD	0	0	0			19	18	2	3	0	0	72	42
College Total	0	0	0	0	0	50	50	5	5	0	0	110	110
COLLEGE OF CHEMISTRY													
Chemical Biology	7	10	0	0		0	0	0		0	0	0	17
Chemical Engineering	33	19	0	0	52	3	0	8		1	0	14	66
Chemistry	10	8	0	0	18	0	0	25	18	0	0	43	61
Nondegree	0	0	3	4	7	0	0	0	0	0	0	0	7
College Total	50	37	3	4	94	3	0	33	20	1	0	57	151
COLLEGE OF ENGINEERING													
Bioengineering	9	8	0	0	17	0	0	5	6	0	0		28
Civil and Environmental Engineering	0	0	0	0	0	22	10	71	26	0	0	129	129
Civil Engineering	13	4	0			0	0	0	-	0	0	0	17
Computational Engineering Science	1	0	0			0	0	0		0	0		1
Computer Science	0		0		-	2	0	73		0	0		85
Electrical Engineering and Computer Sciences	52	4	0			0	0	109	18	0	0	127	183
Engineering Mathematics and Statistics	0		0			0	0	0		0	0	· ·	1
Engineering Physics	3		0	-	-	0	0	0		0	0	Ü	3
Engr-Civil Engineering	0		0		-	0	0	1	0	0	0		1
Environmental Engineering Science	2	0	0			0	0	0		0	0		2
General Engineering Science	6	1	0			0	0	0		0	0		7
Industrial Engineering and Operations Research	11	3	0	-		3	2	14	-	0	0	20	42
Limited	0	0	17		-	0	0	0	0	0	0	U	19
Materials Science and Engineering	4	0	0			0	0	9	4	0	0	10	17
Materials Science and Mineral Engineering	0	0	0			0	0	0		0	0		1
Mechanical Engineering	17	1	0			7	2	108		0	0	100	156
Nuclear Engineering	0		0			2	1	13		0	0		22
Ocean Engineering	0		0	_		0	0	2		0	0		2
College Total	118	22	17	2	159	36	15	405	101	0	0	557	716
COLLEGE OF ENVIRONMENTAL DESIGN							_						
Architecture	18					18	8	13		0	0	07	95
City and Regional Planning	0		0	-		2	4	10		0	0		19
Design	0		0		-	0	2	0		0	0		2
Environmental Planning	0		0			0	0	1	1	0	0		. 2
Landscape Architecture and Environmental Planning	0	0	0			0	0	1	0	0	0	'	1
Landscape Architecture	1	1	0			2	3	0	0	0	U	3	7
Limited	0	0	1	1	-	0	0	0	0	0	0	U	2
Urban Design Urban Studies	0	0	0	-	-	0	2	0	_	0	0	U	
	•			_							U	Ü	100
College Total	20	20	3	1	44	26	19	25	22	0	0	92	136

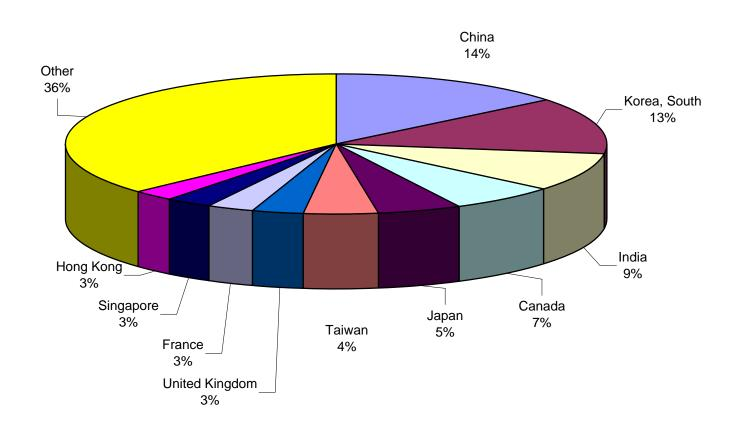
COLLEGE OF LETTERS AND SCIENCE												
African American Studies	0	1	0	0	1	0	0 0	0		0 0	0	1
American Studies	0	0		0			0 0			0 0	0	
Anthropology	0	0		0	0		0 0			0 0	0	0
Applied Mathematics	2	3		0	5	-	0 0	0		0 0	0	5
Art	0	4		0		-	0 0	0		0 0	0	3
Asian Studies - Area 1: China	0	0		0	4	-	0 0	0		0 0	0	4
	1			0	- 0		0 0	0		0 0	0	0
Asian Studies - Area 2: Japan		0	0	0	1	· ·	0	0		0 0	0	1
Atmospheric Science	0	1		0	1	-	0				0	1
Celtic Studies	0	0			0	-	0 0	0		0 0	U	0
Chinese Language	0	0		0	0	-	0 0	0		0 0	0	0
Classical Civilization	0	0		0	0	· ·	0 0	0		0 0	0	0
Cognitive Science	1	1	0	0	2	-	0 0	0		0 0	0	2
Comparative Literature	1	1	0	0	2	-	0 0	0		0 0	0	2
Computer Science	6	1	0	0	7	-	0 0	0		0 0	0	7
Development Studies	1	3		0	4	· ·	0 0	0		0	0	4
Economics	22	14		0	36	-	0 0	0		0 0	0	36
English	0	5		0	5	•	0 0	0	,	0 0	0	5
Environmental Economics and Policy	2	1	0	0	3	-	0 0	0		0 0	0	3
Film	5	3		0	8	•	0 0	0		0 0	0	8
Geography	1	0	0	0	1	0	0 0	0	(	0 0	0	1
German	0	1	0	0	1	0	0 0	0	(	0	0	1
History	0	1	0	0	1	0	0 0	0	(	0 0	0	1
Integrative Biology	0	2	0	0	2	0	0 0	0	(	0 0	0	2
Interdisciplinary Studies	6	5		0	11		0 0	0		0 0	0	11
Italian Studies	0	1	0	0	1	0	0 0	0		0 0	0	1
Japanese Language	0	0	0	0	0	-	0 0	0		0 0	0	0
Legal Studies	0	3		0	3	-	0 0	0		0 0	0	3
Limited	0	0		75	152		0 0	0		0 0	0	152
Linguistics	0	1	0	0	102	-	0 0	0		0 0	0	102
Mass Communication	4	6		0	10		0 0	0		0 0	0	10
Mathematics	2	1	0	0	10	-	0 0	0		0 0	0	3
Molecular and Cell Biology, Plan I, Emphasis 1:		'	U	U			0 0	0	,	0	U	J
Biochemistry and Molecular Biology	0	2	0	0	2	0	0 0	0		0	0	2
Molecular and Cell Biology, Plan I, Emphasis 2:	U		U	U		<u> </u>	0 0	U	,	0	U	
Genetics		4	0	0	2	0	0 0	0		0 0	0	2
	· · · · · · · · · · · · · · · · · · ·	- '	U	U		U U	0 0	- 0	,	0	U	
Molecular and Cell Biology, Plan I, Emphasis 3:				0				•				
Immunology	0	1	0	U	1	0	0 0	0	(	0 0	U	1
Molecular and Cell Biology, Plan II, Emphasis 2:				0	•			0				
Cell and Developmental Biology	3	6	0	0	9	0	0 0	0	(	0 0	U	9
Molecular and Cell Biology, Plan II, Emphasis 3:								•				
Neurobiology	0	1	0	0	1	0	0 0	0		0 0	0	1
Music	3	5		0	8	· ·	0 0	0		0 0	0	8
Operations Research and Management Science	2	0		0	2		0 0	0		0 0	0	2
Peace and Conflict Studies	0	0		0	0	0	0 0	0	,	0 0	0	0
Philosophy	0	1	0	0	1	•	0 0	0		0 0	0	1
Physics	4	1	0	0	5	· ·	0 0	0		0 0	0	5
Political Economy of Industrial Societies	1	2		0	3		0 0	0		0 0	0	3
Political Science	5	4		0	9	· ·	0 0	0		0 0	0	9
Psychology	1	5		0	6	- 1	0	0		0	0	6
Public Health	0	1	0	0	1	•	0 0	0		0 0	0	1
Social Welfare	0	2	0	0	2		0 0	0		0 0	0	2
Sociology	1	1	0	0	2	0	0 0	0	(	0 0	0	2
South and Southeast Asian Studies	0	1	0	0	1	0	0 0	0	(	0 0	0	1
Statistics	1	4	0	0	5	0	0 0	0	(	0 0	0	5
Theater and Performance Studies	1	1		0	2		0 0	0		0 0	0	2
Undeclared	87	63		0	150		0 0	0		0 0	0	150
College Total	164	161	77	75	477		0 0			0 0	0	477
	10-7	101		, 0	711	ıı	<u> </u>	0	'	0	J	7//

COLLEGE OF NATURAL RESOURCES											1	
Agricultural and Environmental Chemistry	0 (	0 0	0	0	0	0	0	2	0	0	2	2
Agricultural and Resource Economics		0 0	0	0	0	0	22	14	0		37	37
Business Administration	0 0		0	0	0	0	4	14	0		31	31
Comparative Biochemistry	0 0	·	0	0	0	0	5	5	0	-	10	10
	The state of the s			4	-	0		5			10	10
Conservation and Resource Studies	0	1 0	0	1	0	0	0	0	0		0	1
Environmental Economics and Policy	2	1 0	0	3	0	0	U	0	0		0	3
Environmental Science, Policy, and Management		0	0	0	0	0	15	6	0		21	21
Environmental Sciences		2 0	0	2	0	0	Ü	0	0		0	2
Forestry and Natural Resources	1 (		0	1	0	0	0	0	0		0	1
Genetics and Plant Biology		0	0	0	0	0		0	0		0	0
Microbial Biology	0		0	2	0	0	0	0	0		0	2
Molecular Environmental Biology	3		0	5	0	0	Ü	0	0		0	5
Nutrition Science	0 4	4 0	0	4	0	0	•	0	0		0	4
Nutritional Science-Dietetics	0		0	7	0	0		0	0		0	7
Nutritional Science-Physiology and Metabolism	0	2 0	0	2	0	0	Ü	0	0		0	2
Nutritional Science-Toxicology		3 0	0	3	0	0	Ü	0	0		0	3
Plant Biology	0	0	0	0	0	0	2	7	0	0	9	9
Undeclared	1	5 0	0	6	0	0	0	0	0	0	0	6
Wood Science and Technology	0	0	0	0	0	0	0	0	0	0	0	0
College Total	7 29	9 0	0	36	0	0	45	34	0	1	80	116
GOLDMAN SCHOOL OF PUBLIC POLICY												
Public Policy	0 (	0 0	0	0	7	11	3	1	0	0	22	22
College Total	0 (	0 0	0	0	7	11	3	1	0	0	22	22
GRADUATE DIVISION												
African American Studies	0 (	0 0	0	0	0	0	0	1	0	1	2	2
Ancient History and Mediterranean Archeology	0 (	0	0	0	0	0	0	1	0	0	1	1
Anthropology	0 (	0	0	0	0	0	8	14	0	0	22	22
Applied Mathematics	0 (	0 0	0	0	0	0	1	2	0	0	3	3
Applied Science and Technology	0 (	0	0	0	0	0	12	2	0	0	14	14
Art	0 (	0	0	0	0	0	0	0	0	0	0	0
Asian Studies	0 (	0	0	0	2	2	0	1	0	0	5	5
Astrophysics	0 (	0	0	0	0	0	4	1	0	0	5	5
Biophysics	0 (	0 0	0	0	0	0	6	3	0	0	9	9
Buddhist Studies	0 (	0	0	0	0	0	1	0	0	0	1	1
Business Administration	0 (	0	0	0	0	0	0	1	12		18	18
Chinese Language	0		0	0	0	0		3	0		6	6
City and Regional Planning	0	0 0	0	0	0	0	1	0	0		1	1
Civil and Environmental Engineering		0 0	0	Ó	0	0	2	0	0		2	2
Classical Archaeology		0 0	0	0	0	0		0	0		1	1
Classics	0		0	0	0	0	0	1	0		1	1
Comparative Literature		0 0	0	Ó	0	0		2	0		5	5
Demography	0	·	0	Ó	0	0		1	0		4	4
Earth and Planetary Sciences	,	0 0	0	0	0	0		6	0	-	9	9
Economics	The state of the s	0 0	0	0	0	0		18	0		67	67
Endocrinology		0 0	0	0	0	0		1	0		1	1
Energy and Resources	,	0 0	0	0	0	0		4	0			a
Energy and Resources English		0 0	0	0	0	0		0	0		1	1
		JI UI	UI				1 11		U			

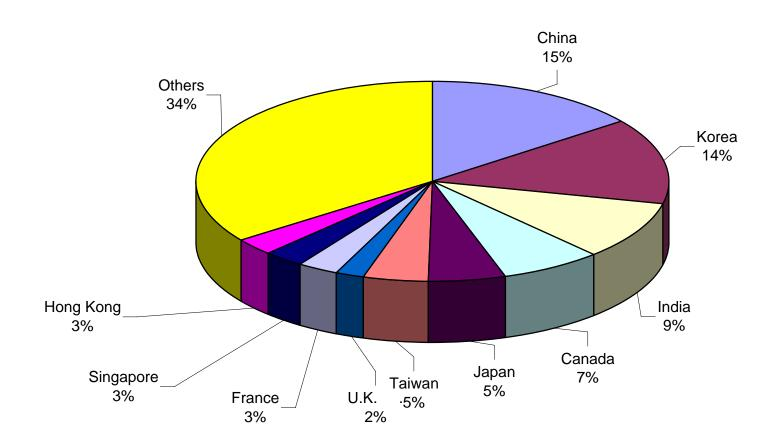
,													
Ethnic Studies	0	0	0			0	0	1	2	0	0	3	3
Folklore	0	0	0			1	0	0	-	0	0	1	1
French	0	0	0			0	0	1	2	0	0	3	3
Geography	0	0	0	0	0	0	0	5	1	0	0	6	6
Geophysics	0	0	0	0	0	0	0	0	1	0	0	1	1
German	0	0	0	0	0	0	0	0	0	0	2	2	2
Health Services and Policy Analysis	0	0	0	0	0	0	0	2	3	0	0	5	5
Hispanic Languages and Literatures	0	0	0	0	0	0	0	7	5	0	0	12	12
History of Art	0	0	0	0	0	0	0	0	5	0	0	5	5
History	0	0	0	0	0	0	0	16	4	0	0	20	20
Industrial Engineering and Operations Research	0	0	0	0	0	0	0	2	0	0	0	2	2
Infectious Diseases and Immunity	0	0	0	0	0	0	0	0	1	0	0	1	1
Information Management and Systems	0	0	0	0	0	0	0	1	0	0	0	1	1
Integrative Biology	0	0	0	0	0	0	0	8	5	1	0	14	14
International and Area Studies	0	0	0	0	0	2	3	0	1	0	0	6	6
Italian Studies	0	0	0	0	0	0	0	1	3	0	0	4	4
Jewish Studies	0	0	0	0	0	0	0	0	3	0	0	3	3
Latin American Studies	0	0	0	0	0	0	1	0	0	2	0	3	3
Linguistics	0	0	0	0	0	0	0	0	5	1	0	6	6
Logic and the Methodology of Science	0	0	0	0	0	0	0	5	0	0	0	5	5
Mathematics	0	0	0	0	0	0	0	38	1	1	0	40	40
Medical Anthropology	0	0	0	0	0	0	0	3		0	0	3	3
Microbiology	0	0	0	0	0	0	0	1	4	0	0	5	5
Molecular & Biochemical Nutrition	0	0	0	0	0	0	0	4	5	0	0	9	9
Molecular and Cell Biology	0	0	0	0	0	0	0	8	13	0	0	21	21
Molecular Toxicology	0	0	0	0	0	0	0	1	2	0	0	3	3
Music	0	0	0	0	0	0	0	3	6	0	0	9	9
Near Eastern Studies	0	0	0	0	0	0	0	3	3	0	0	6	6
Neuroscience	0	0	0	0	0	0	0	3	3	0	0	6	6
Performance Studies	0	0	0	0	0	0	0	0	3	0	0	3	3
Philosophy	0	0	0	0	0	0	0	3	1	0	0	4	4
Physics	0	0	0	0	0	0	0	43	10	0	0	53	53
Political Science	0	0	0	0	0	0	1	21	11	0	0	33	33
Psychology	0	0	0	0	0	0	0	2	5	1	0	8	8
Rhetoric	0	0	0	0	0	0	0	2	6	0	2	10	10
Romance Languages and Literatures	0	0	0	0	0	0	0	1	3	0	0	4	4
Scandinavian Languages and Literatures	0	0	0	0		0	0	0	0	0	0	0	0
Slavic Languages and Literatures	0	0	0	0	-	0	0	0	-	0	0	2	2
Sociology	0	0	0			1	0	9		0	0	16	16
South and Southeast Asian Studies	0	0	0			0	0	2		0	0	5	5
Statistics	0	0	0			0	1	19		0	0	25	25
College Total	0	0	0			6	8	317		18	11	555	555
g- ·	· ·		•			·	· ·	011	100	.5	• • • • • • • • • • • • • • • • • • • •	300	500

GRADUATE SCHOOL OF EDUCATION											1	
Special Education												
College Total	0	0	0	0	1	1	3	11	0	1	17	17
SCHOOL OF INFO MANAGEMENT AND SYSTEMS	0	0	0	0	0	0	0	0	0	0	0	0
Information Management and Systems   0	0	0	0	0	1	1	3	11	0	1	17	17
College Total												
SCHOOL OF JOURNALISM   Journalism   O	0	0	0	0	4	6	2	1	0	0	13	13
Journalism	0	0	0	0	4	6	2	1	0	0	13	13
College Total												
SCHOOL OF OPTOMETRY	0	0	0	0	6	5	0	0	0	0	11	11
Optometry Certificate         0           Optometry         0           Vision Science         0           College Total         0           SCHOOL OF SOCIAL WELFARE         0           Social Welfare         0           College Total         0           SCHOOL OF PUBLIC HEALTH         Biostatistics           Environmental Health Sciences         0           Epidemiology         0           Microbiology         0           Public Health         0           College Total         0           WALTER A. HAAS SCHOOL OF BUSINESS         0           Business Administration         13           Business Administration-Columbia         0           Business Administration-EWMBA         0           Businesss Administration-MFE         0	0	0	0	0	6	5	0	0	0	0	11	11
Optometry												
Vision Science         0           College Total         0           SCHOOL OF SOCIAL WELFARE         0           Social Welfare         0           College Total         0           SCHOOL OF PUBLIC HEALTH         0           Biostatistics         0           Environmental Health Sciences         0           Epidemiology         0           Microbiology         0           Public Health         0           College Total         0           WALTER A. HAAS SCHOOL OF BUSINESS         0           Business Administration         13           Business Administration-Columbia         0           Business Administration-EWMBA         0           Businesss Administration-instration-MFE         0	0	0	0	0	0	0	0	0	0	0	0	0
College Total	0	0	0	0	1	2	0	0	0	0	3	3
SCHOOL OF SOCIAL WELFARE   Social Welfare   O	0	0	0	0	2	0	1	5	0	0	8	8
Social Welfare	0	0	0	0	3	2	1	5	0	0	11	11
College Total												
SCHOOL OF PUBLIC HEALTH           Biostatistics         0           Environmental Health Sciences         0           Epidemiology         0           Microbiology         0           Public Health         0           College Total         0           WALTER A. HAAS SCHOOL OF BUSINESS         Business Administration           Business Administration-Columbia         0           Business Administration-EWMBA         0           Businesss Administration-MFE         0	0	0	0	0	0	1	1	3	0	0	5	5
Biostatistics	0	0	0	0	0	1	1	3	0	0	5	5
Environmental Health Sciences   0												
Epidemiology	0	0	0	0	0	1	5	5	0	0	11	11
Microbiology         0           Public Health         0           College Total         0           WALTER A. HAAS SCHOOL OF BUSINESS         13           Business Administration         13           Business Administration-Columbia         0           Business Administration-EWMBA         0           Business Administration-MFE         0	0	0	0	0	0	2	2	1	0	0	5	5
Public Health	0	0	0	0	0	0	5	5	0	0	10	10
College Total	0	0	0	0	0	0	0	0	0	0	0	0
WALTER A. HAAS SCHOOL OF BUSINESS           Business Administration         13           Business Administration-Columbia         0           Business Administration-EWMBA         0           Businesss Administration-MFE         0	0	0	0	0	6	4	2	3	0	0	15	15
Business Administration         13           Business Administration-Columbia         0           Business Administration-EWMBA         0           Businesss Administration-MFE         0	0	0	0	0	6	7	14	14	0	0	41	41
Business Administration-Columbia 0 Business Administration-EWMBA 0 Businesss Administration-MFE 0												
Business Administration-EWMBA 0 Businesss Administration-MFE 0	10	0	0	23	112	32	16	10	0	0	170	193
Businesss Administration-MFE 0	0	0	0	0	2	1	0	0	0	0	3	3
	0	0	0	0	55	10	0	0	0	0	65	65
Limited	0	0	0	0	24	3	0	0	0	0	27	27
200	0	10	9	19	0	0	0	0	0	0	0	19
College Total 13	10	10	9	42	193	46	16	10	0	0	265	307
TOTAL ENROLLMENT 372	279	110	91	852	341	171	870	422	19	13	1836	2688

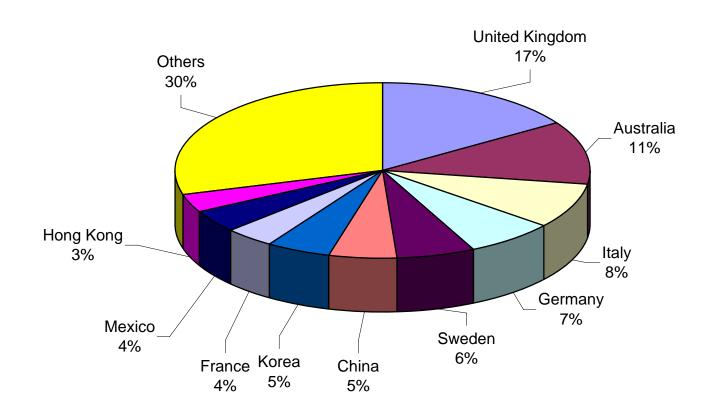
# Fall 2006 International Student Enrollment by Country



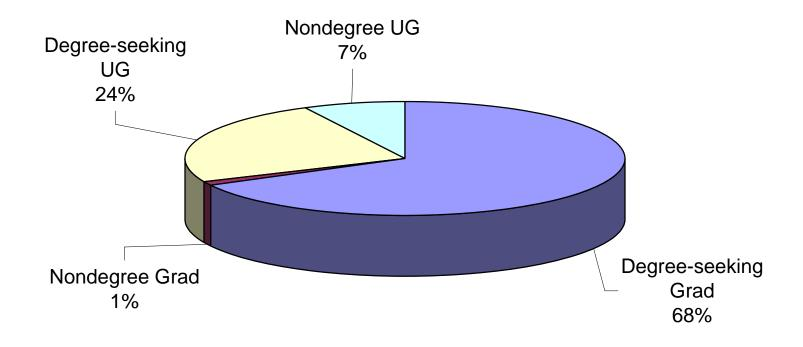
### Top 10 Countries of Enrollment Fall 2006 Degree-Seeking Students



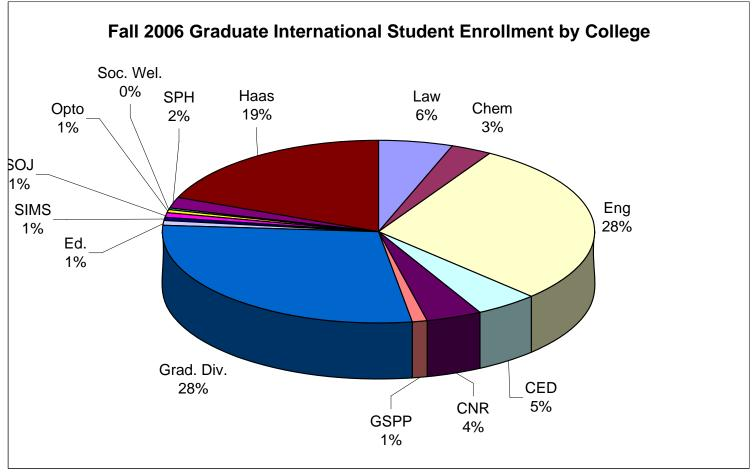
## Top 10 Countries of Enrollment Fall 2006 Non-Degree Students



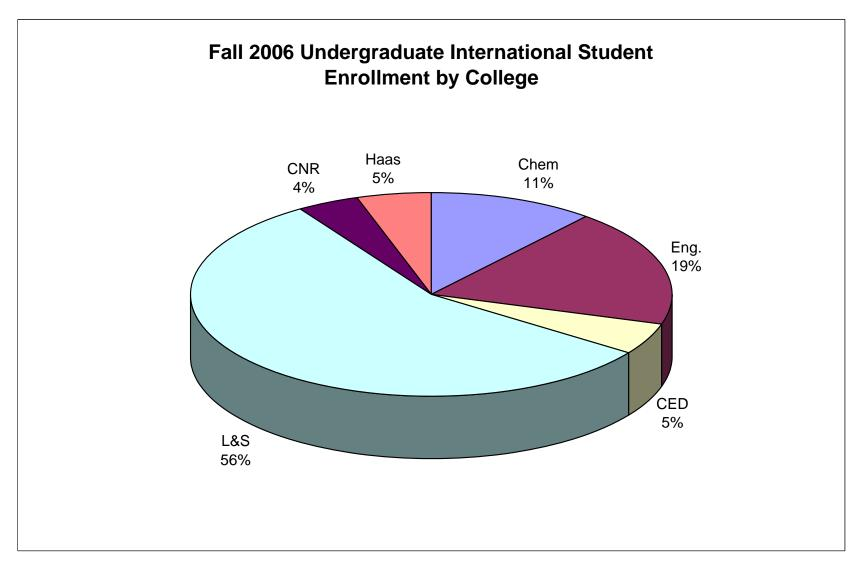
## Ratio of International Undergraduate to Graduate Enrollment Fall 2006

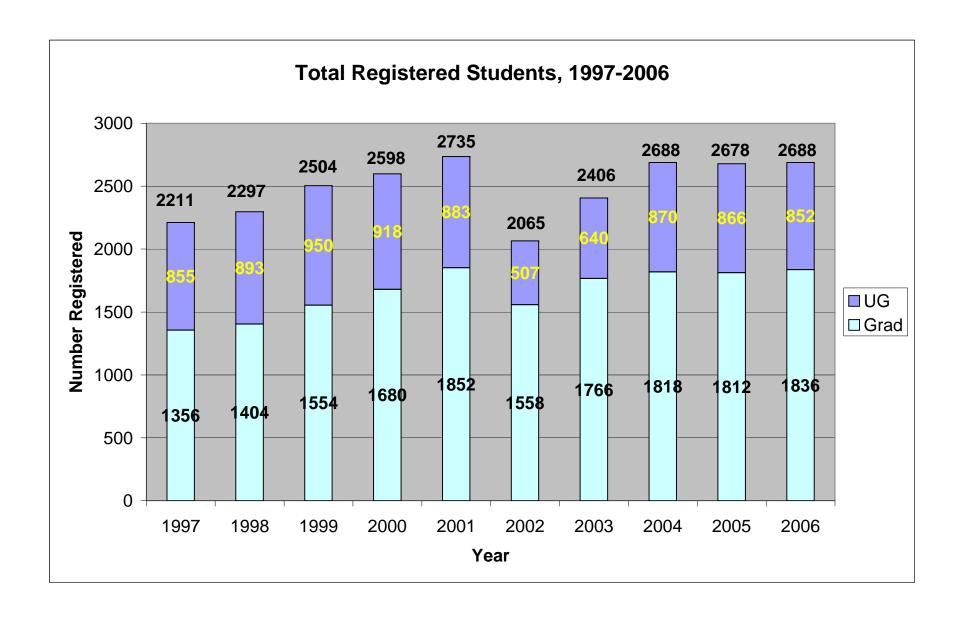


College	College Abbrev.	<u>Number</u>
Boalt School of Law	Law	110
College of Chemistry	Chem	57
College of Engineering	Eng	557
College of Environmental Design	CED	92
College of Natural Resources	CNR	80
Goldman Graduate School of Public Policy	GSPP	22
Graduate Division	Grad. Div.	555
Graduate School of Education	Ed.	17
School of Info Management and Systems	SIMS	13
School of Journalism	SOJ	11
School of Optometry	Opto	11
School of Social Welfare	Soc. Wel.	5
School Public Health	SPH	41
Walter A. Haas School of Business	Haas	365
Grand Total		1836



College	College Abbrev.	<u>Number</u>
College of Chemistry	Chem	94
College of Engineering	Eng.	159
College of Environmental Design	CED	44
College of Letters and Science	L&S	477
College of Natural Resources	CNR	36
Walter A. Haas School of Business	Haas	42
Grand Total		852





#### **Open Doors 2006**

#### Report on International Educational Exchange Institute of International Education

## TOP 60 INSTITUTIONS WITH 1,000 OR MORE INTERNATIONAL STUDENTS: RANKED BY INTERNATIONAL STUDENT TOTAL, 2005/06

Ranl	<u>Institution</u>	<u>City</u>	<u>State</u>	Total Int'l <u>Students</u>	Total <u>Enrollment</u>
1	University of Southern California	Los Angeles	CA	6,881	32,836
2	Columbia University	New York	NY	5,575	24,343
3	Purdue University, Main Campus	West Lafayette	IN	5,540	38,712
4	New York University	New York	NY	5,502	53,215
5	University of Texas at Austin	Austin	TX	5,395	49,696
6	University of Illinois at Urbana-Champaign	Champaign	IL	4,904	41,323
7	University of Michigan - Ann Arbor	Ann Arbor	MI	4,649	39,533
8	Boston University	Boston	MA	4,542	30,957
9	The Ohio State University, Main Campus	Columbus	OH	4,476	50,504
10	SUNY - University at Buffalo	Buffalo	NY	4,072	27,220
11	University of California - Los Angeles	Los Angeles	CA	3,979	37,221
12	University of Florida	Gainesville	$\operatorname{FL}$	3,749	49,650
13	Cornell University	Ithaca	NY	3,697	19,447
14	University of Pennsylvania	Philadelphia	PA	3,689	23,305
15	Harvard University	Cambridge	MA	3,669	19,779
16	Texas A&M University	College Station	TX	3,589	44,578
17	Indiana University at Bloomington	Bloomington	IN	3,540	37,958
18	University of Maryland College Park	College Park	MD	3,476	35,369
19	University of Houston	Houston	TX	3,413	35,096
20	University of Minnesota - Twin Cities	Minneapolis	MN	3,384	51,175
21	University of Wisconsin - Madison	Madison	WI	3,381	41,480
22	Michigan State University	East Lansing	MI	3,293	45,166
23	Houston Community College	Houston	TX	3,227	55,000
24	Stanford University	Stanford	CA	3,200	15,567
25	Penn State University - University Park	University Park	PA	3,199	41,289
26	University of Arizona	Tucson	AZ	3,023	37,036
27	Wayne State University	Detroit	MI	2,964	33,137
28	Arizona State University - Tempe Campus	Tempe	AZ	2,869	51,612

				Total Int'l	Total
Rank	<u>Institution</u>	<u>City</u>	<b>State</b>	<b>Students</b>	<b>Enrollment</b>
29	Florida International University	Miami	FL	2,769	37,754
30	Massachusetts Institute of Technology	Cambridge	MA	2,736	10,499
31	University of California - Berkeley	Berkeley	CA	<b>2,684</b>	33,483
32	Santa Monica College	Santa Monica	CA	2,658	29,312
33	University of Washington	Seattle Seattle	WA	2,620	40,000
33 34	Carnegie Mellon University	Pittsburgh	PA	2,602	10,017
35	Georgia Institute of Technology	Atlanta	GA	2,595	17,135
36	University of Texas at Arlington	Arlington	TX	2,393	25,352
	Rutgers, The State U. of NJ - New Brunswick	Armigion	11	2,400	25,552
37	Campus	New Brunswick	NJ	2,471	34,696
38	Brigham Young University	Provo	UT	2,396	31,201
39	Illinois Institute of Technology	Chicago	IL	2,379	6,472
40	Johns Hopkins University	Baltimore	MD	2,334	19,505
41	University of Iowa	Iowa City	IA	2,285	29,642
42	SUNY - Stony Brook University	Stony Brook	NY	2,232	22,011
43	Northwestern University	Evanston	IL	2,225	18,086
44	Montgomery College	Rockville	MD	2,179	22,263
45	University of Cincinnati	Cincinnati	OH	2,126	35,244
46	De Anza College	Cupertino	CA	2,112	23,963
47	Iowa State University	Ames	IA	2,108	24,549
48	Syracuse University	Syracuse	NY	2,090	18,734
49	University of Texas at El Paso	El Paso	TX	2,039	19,268
50	Virginia Polytechnic Institute & State University	Blacksburg	VA	2,036	27,979
51	Yale University	New Haven	CT	2,019	11,483
52	San Francisco State University	San Francisco	CA	2,016	28,804
53	University of California - San Diego	La Jolla	CA	1,986	25,964
	Northeastern University	Boston	MA	1,980	19,541
55	University of South Florida	Tampa	FL	1,956	43,591
56	Academy of Art University	San Francisco	CA	1,918	8,294
57	University of Texas at Dallas	Richardson	TX	1,915	14,480
58	University of Illinois at Chicago	Chicago	IL	1,913	24,862
58	University of North Texas	Denton	TX	1,913	32,181
	North Carolina State University	Raleigh	NC	1,902	30,149